

# 400W/24V Open Frame Power Supply(With Certification) (GWS-BP400-24C)



### **Features**



- > Power Input: AC90~264V
- Support production for short circuit/over current/over voltage
- ➤ Wide operating ambient temp (-20 °C~65 °C)
- > 100% full load aging test
- > High efficiency, long life time and high reliability
- No fan, completely tranquil work
- > 3 years warranty

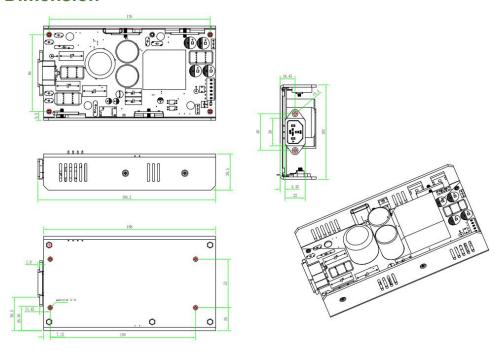
## **Technical Specification**

Model			GWS-BP400-24C
	Group Of Output		1
	DC Voltage		24VDC
	Default Output Voltage		0-16.67A
		0 <ta≤55°c< td=""><td>≤50mVp-p</td></ta≤55°c<>	≤50mVp-p
	Ripple N	oise <mark>-15≤Ta≤0℃</mark>	≤100mVp-p
	Stabilized Voltage Precision		±1%
	Line Regulation		±1%
	Load Regulation		±2%
	Temperature Coefficient		±0.03%/℃
	Output Start Time		≤3.0S (120Vac input, Full load); ≤2.0S (220Vac input, Full load)
	Output Hold Time		≥10mS(120Vac input, Full load); ≥20mS(220Vac input, Full load)
	Voltage (	Overshoot	<5.0%
	Input Voltage Range		90VAC~264VAC
Input	Input Rated Voltage Range		100VAC~240VAC
	Frequency Range		47Hz~63Hz
	Efficiency		93%
	Input Current		<4.53A
	Inrush Starting Current		<40A@300Vac Cold start
	Leakage Current		input to output ≤0.25mA
Du a 4 a a 4!		0 0	480~600W Swing machine (Testing method: Increase the output
Protecti on	Output	Over Power	current until enabling the protection. Protection mode:Swing machine, Self-recovery after over-power released.)
			28-29V Swing machine (Short circuit the Pin1-2 of U8, swing machine.
		Over Voltage	Output recovery to normal after removing the short circuit) Note: Do
			not use external voltage.
		Over Current	20~25A Swing machine (Testing method: Increase the output current until enabling the protection. Protection mode:Swing machine, Self-recovery after over-current released.)



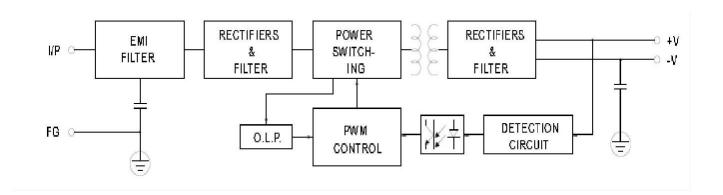
		3W0-1d-400	
	Short Circuit	It can be short circuited for a long time and automatically recover after the short circuit is eliminated.	
Operati on	Operation Temperature And Humidity	-20℃~65℃; 20%~90%RH No condensing	
ment	Storage Temperature And Humidity	-40℃~85℃; 5%~95%RH No condensing	
Certifica tion	3C.CE. FCC.EMI/EMC		
		GB4943/EN60950	
Standar	Dielectric Strength	Input—Output:3KVac/10mA; InputCase:1.5KVac/10mA; OutputCase:0.5KVDC/10mA Time for each testing is 1min.	
	Insulation Resistance	Input-Output: 100M ohms; Input-Case: 100M ohms; Output-Case: 100M ohms	
	Electromagnetic Interference	EN55022 Class A	
	Harmaonic Current	IEC61000-3-2 class A equipment requirements	
	Electromagnetic interference Immunity	EN61000-4-2,4,5,6,8,11 ENV50204, class A heavy industry standard	
Others	Design MTBF	100,000Hrs AT 25℃, MIL-217 Method 2 Components Stress Method	
	Dimension	194*104*39mm	
Notes	If the specification is not specified, all specifications and parameters shall be measured at rated input, rated load and 25 C ambient temperature.  Ripple noise test method: the use of a 12# twisted pair, while the terminal to parallel capacitance of 0.1uF and 10uF, measured at the scope of the oscilloscope 20MHz bandwidth.  The power supply will be installed on the final equipment as a component, and the final equipment will still have to meet the EMC condition.		

### **Dimension**



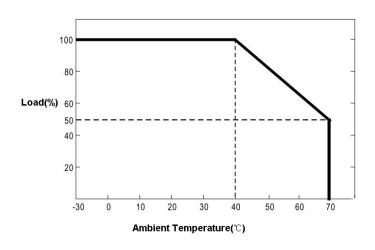
# **Block Diagram**

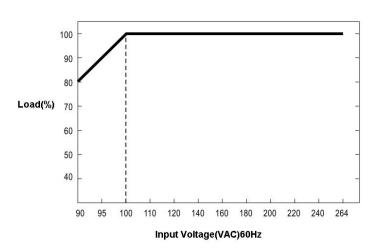




### **Derating Curve**

#### **Static Characteristic Curve**





### **Contact Us**

GWEPOWE66

Fax: 0086 755-33376608 Email: onv@onv.com.cn Website: www.gwsdz.com/

Zip: 518000

Headquarter Address: Room 1003, Block D, Terra Building, Futian district, Shenzhen, China

Factory Address: The 4-6th Floor, A building, SenYuTai (Science&Technologoy) Park, HuaNing Road, Dalang

sub-district, Longhua district, Shenzhen, China